

Acquisition of Two Properties in Singapore

6 June 2006

maple Tree



Agenda

Details of the properties:

- > 85 Defu Lane 10, Singapore 539218
- > 39 Tampines Street 92, Singapore 528883

Impact on MapletreeLog

- Acquisitions are DPU accretive
- Tenant concentration
- Asset mix
- Average lease duration
- Unexpired lease of underlying land
- Geographical allocation of portfolio



85 Defu Lane 10



The property comprises a six-storey warehouse and light production facility with ancillary office space and surface car park lots.

- Purchase price: S\$17.0 million
- Appraised value: S\$17.0 million by Chesterton International Consultants Pte Ltd dated 22 May 2006
- Land tenure: Expiry in 2050
- Land area: 5,000.1 sqm
 GFA: 11,984.0 sqm
 Lettable area: 11,984.0 sqm
- Lease terms: Sale and leaseback to Ever Expand Pte Ltd for 5 years, with an option to extend for another term of 5 years thereafter
- Outgoings: Tenant pays land rent, property tax and property maintenance



39 Tampines Street 92



The property comprises a six-storey warehouse and light production facility with an ancillary office space and surface car park lots.

- Purchase price: S\$13.6 million
- Appraised value: S\$13.7 million by Chesterton International Consultants Pte Ltd dated 22 May 2006
- Land tenure: Expiry in 2054
- Land area: 4,804.6 sqm
 GFA: 9,523.9 sqm
 Lettable area: 9,523.9 sqm
- Lease terms: Sale and leaseback to 2E Capital Pte Ltd for 5 years, with an option to extend for another term of 5 years thereafter
- Outgoings: Tenant pays land rent, property tax and property maintenance

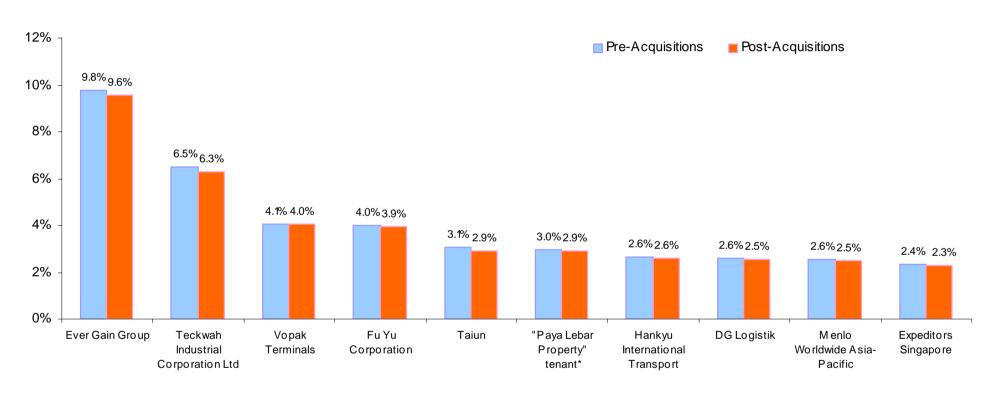


Acquisitions are DPU accretive

Properties	85 Defu Lane 10	39 Tampines Street 92
Total Return (over 10 years)	8.09%	8.04%
DPU impact ¹ (proforma annualised impact)	0.06 Singapore cents	0.05 Singapore cents

1. Assuming MapletreeLog had purchased, held and operated the property for the whole of the financial year 31 December 2005 (based on 18 properties)

Tenant concentration



Top 10 Tenants of the Entire Portfolio by Gross Revenue for the Month of March 2006

* On 21 May 2006, we had announced the acquisition of a distribution centre property, "Paya Lebar Property" under sale-and-leaseback terms

Pre-Acquisition (portfolio of 35 properties, including announced acquisitions)

Post-Acquisition (portfolio of 37 properties, including announced acquisitions, 85 Defu Lane 10 and 39 Tampines Street 92)

mapletree

logisticstrust

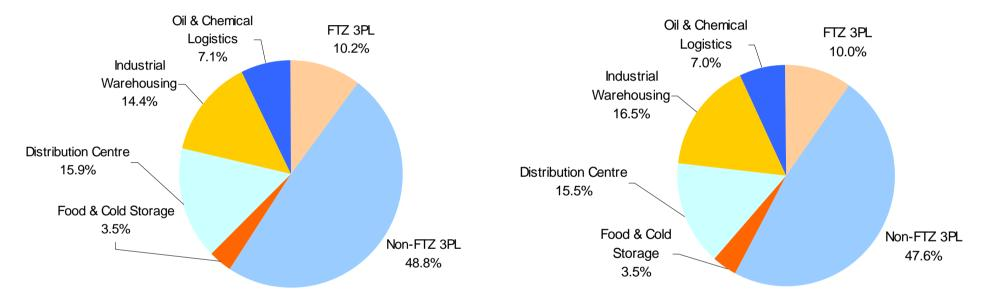
Asset mix

Before the acquisitions*

Gross Revenue Contribution by Trade (Pre-Acquisitions)

After the acquisitions*

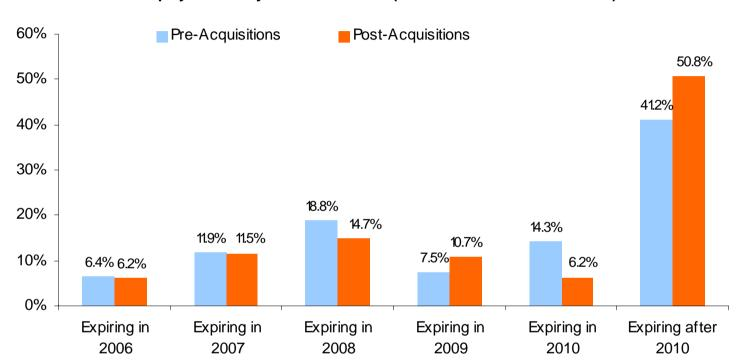
Gross Revenue Contribution by Trade (Post-Acquisitions)



- * (1) Pre-Acquisition (portfolio of 35 properties, including announced acquisitions); Post-Acquisition (portfolio of 37 properties, including announced acquisitions, 85 Defu Lane 10 and 39 Tampines Street 92)
- (2) 85 Defu Lane 10 and 39 Tampines Street 92 have been classified under Industrial Warehousing
- (3) The charts' Gross Revenue figures are computed for the month of March 2006, assuming that all new acquisitions announced after March 2006 have contributed to the total gross revenue for the month

6

Average lease duration

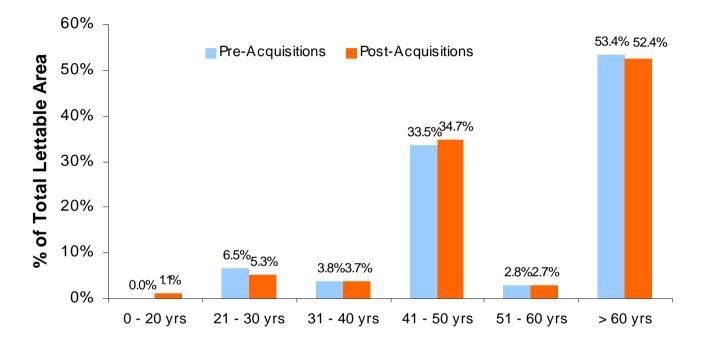


Lease Expiry Profile by Gross Revenue (for the Month of March 2006)

	Pre-Acquisitions	Post-Acquisitions
	(35 properties)	(37 properties including
		85 Defu Lane 10 and
		39 Tampines Street 92)
Weighted average lease term to expiry	5.5 years	5.4 years

Unexpired lease of underlying land

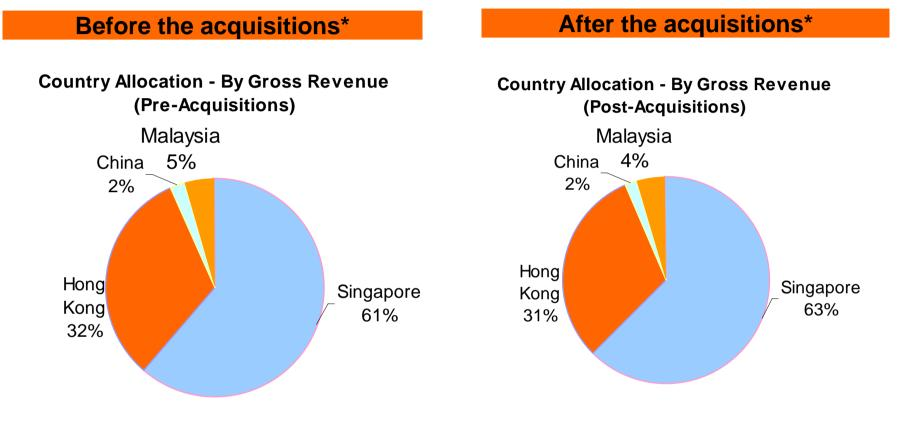
Remaining Years to Expiry of Underlying Land Lease



	Pre-Acquisitions (35 properties)	Post-Acquisitions (37 properties including 85 Defu Lane 10 and 39 Tampines Street 92)
Weighted average of unexpired lease term of underlying land	56.8 years	56.6 years

* Reflects year to expiry from 31 March 2006

Geographical allocation of portfolio



- * (1) Pre-Acquisition (portfolio of 35 properties, including announced acquisitions); Post-Acquisition (portfolio of 37 properties, including announced acquisitions, 85 Defu Lane 10 and 39 Tampines Street 92)
- (2) The charts' Gross Revenue figures are computed for the month of March 2006, assuming that all new acquisitions announced after March 2006 have contributed to the total gross revenue for the month

Disclaimer

The value of units in MapletreeLog ("Units") and the income from them may fall as well as rise. Units are not obligations of, deposits in, or guaranteed by, the Manager or any of its affiliates. An investment in Units is subject to investment risks, including the possible loss of the principal amount invested. Investors have no right to request the Manager to redeem their Units while the Units are listed. It is intended that Unitholders may only deal in their Units through trading on the SGX-ST. Listing of the Units on the SGX-ST does not guarantee a liquid market for the Units. The past performance of MapletreeLog is not necessarily indicative of its future performance.

This release may contain forward-looking statements that involve risks and uncertainties. Actual future performance, outcomes and results may differ materially from those expressed in forward-looking statements as a result of a number of risks, uncertainties and assumptions. Representatives examples of these factors include (without limitation) general industry and economic conditions, interest rate trends, cost of capital and capital availability, competition from similar developments, shifts in expected levels of property rental income, changes in operating expenses, including employee wages, benefits and training, property expenses and governmental and public policy changes and the continued availability of financing in the amounts and the terms necessary to support future business. You are cautioned not to place undue reliance on these forward looking statements, which are based on current view of management on future events.

